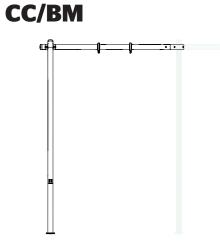
# HAGS®

# **Omega Ext Module**MASW73180



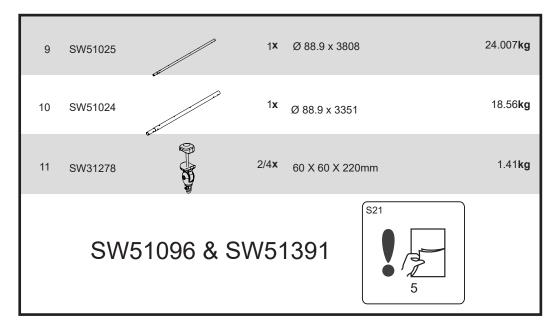








1	SW72817	1 <b>x</b>	Ø 88.9 x 3808mm	33.35 <b>kg</b>
2	SW51075	2 <b>x</b>	Ø88.9 x 3351mm	16.94 <b>kg</b>
3	8042812	2 <b>x</b>	ISO7042-M16-8	0.043 <b>kg</b>
4	SW31244	2 <b>x</b>	Ø90 x 143 mm	0.2 <b>kg</b>
5	8027762	4 <b>x</b>	M6x25-8.8-(ISO7380)	0.006 <b>kg</b>
6	8057703	2 <b>x</b>	ISO4014-M16x120-8.8	0.2280 <b>kg</b>
7	8058078	2 <b>x</b>	ISO7092-17x28x2.5	0.008 <b>kg</b>
8	SW72826	1 <b>x</b>	Ø88.9 X 2472mm	21.42 <b>kg</b>

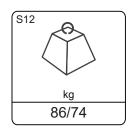


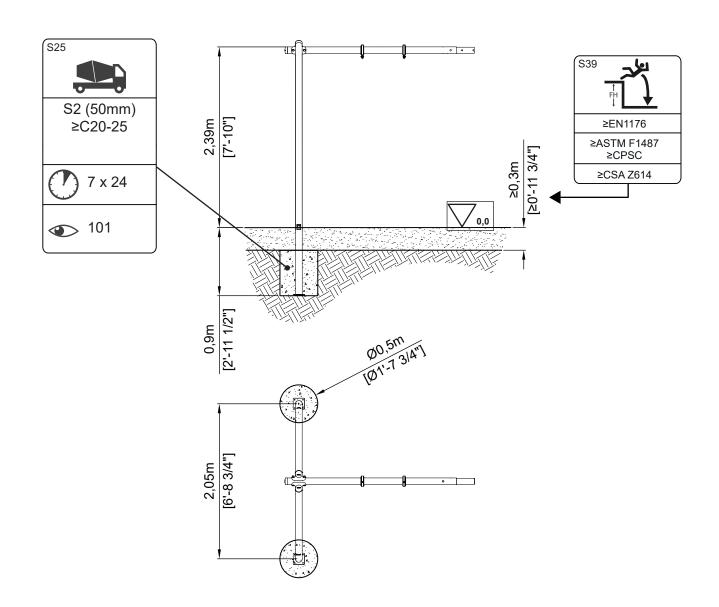


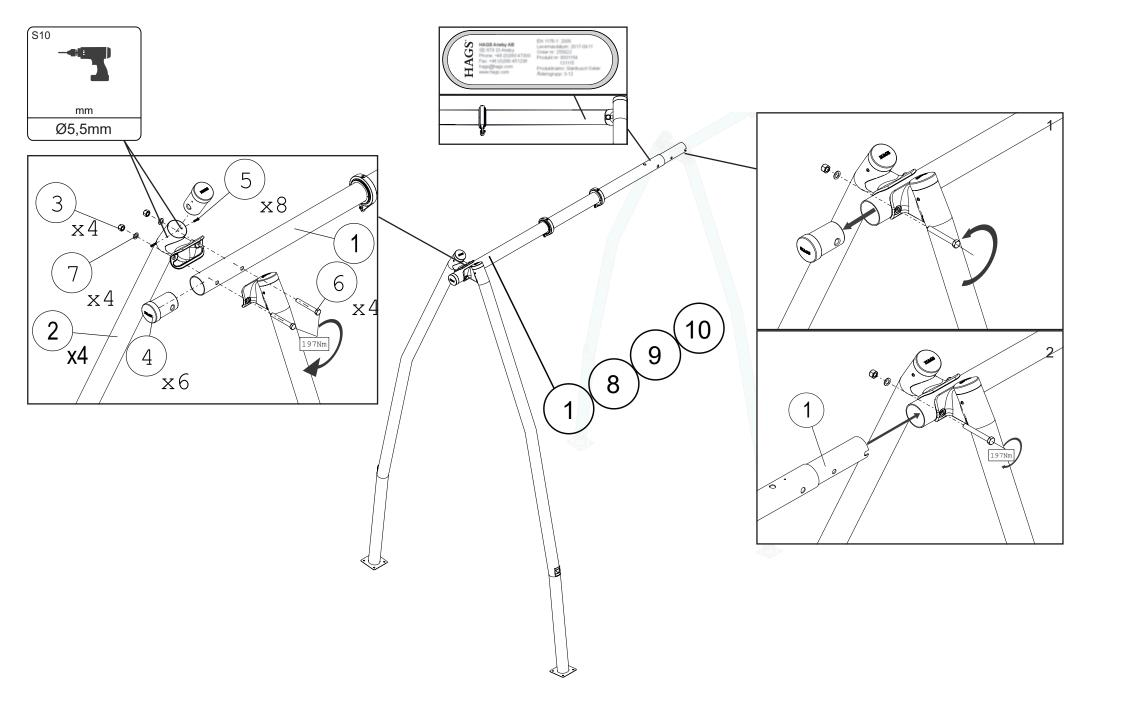


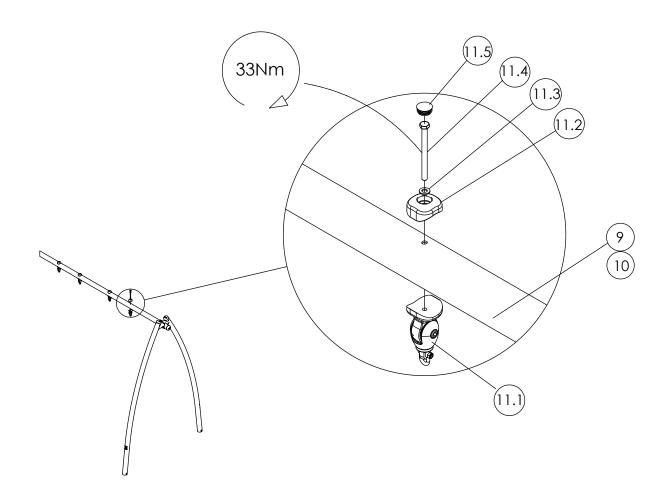








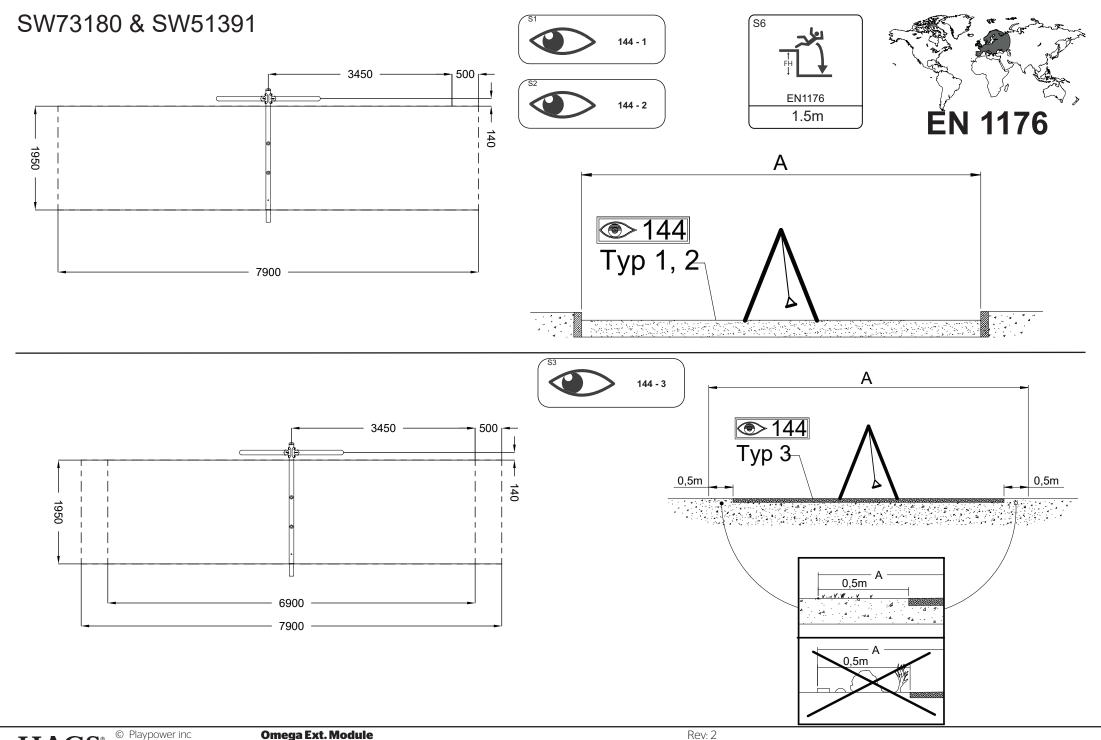




NR.	Description MA	Item Number	Qty
11.1	Swing joint		
11.2	Cover		
11.3	Ø11x24x2	8050617	2/4
11.4	M6S M10x120 mm		
11.5	Top cover		

Rev: 2 16/09/24

# SW73172 & SW51096 144 - 1 7900 EN1176 144 - 2 160 1.5m **EN 1176** 3450 Α <u>\$\infty\$ 144</u> Typ 1, 2 144 - 3 7900 6900 Typ 3 3450 500 0,5m 0,5m 0,5m



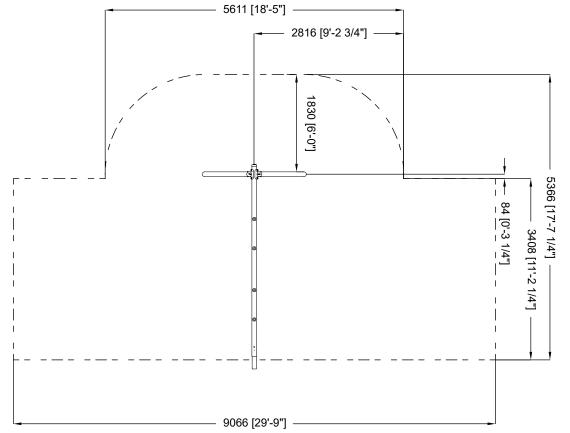
SW73180

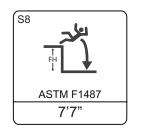
16/09/24

# SW73172 & SW51096

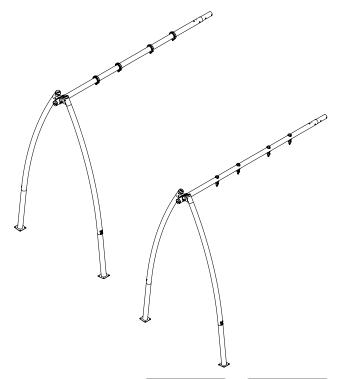














### **WARNING**

Playground equipment installed over hard surfaces such as concrete, asphalt or packe earth may result in serious injury or death fron ls. Make sure that appropriate safety surfac

#### **⚠** WARNING

Children have strangled and died while thei lothes caught on slides and other playgrour equipment. Before allowing children to play remove helmets, scarves, necklaces, hoo cords, neck drawstrings, and mittens nnected through the sleeves. Also, remo any foreign ropes, strings, or shoe laces th may be tied to equipment

## **WARNING**

may become hot enough to cause burns. Check for hot surfaces before allowing child to play. Children should wear appropriate

## **MARNING**

Playing tag or running on or under playgrous equipment can lead to serious injuries fron falls, collisions, and head strikes. do not run on or under playground equipment. Pay attention while playing and be careful.

# "play smart" rules

✓ Do not play on broken or damaged equipment. Report it. ✓ Do not play without adequate safet surfacing below and around equipment No helmets, necklaces or drawstring should be worn while on equipment.

Be careful of hot paly surfaces ar

ways wear shoes while playing ✓ Do not play tag or run on playge equipment and do not jump off of

inder bridges, decks, stairs, or other

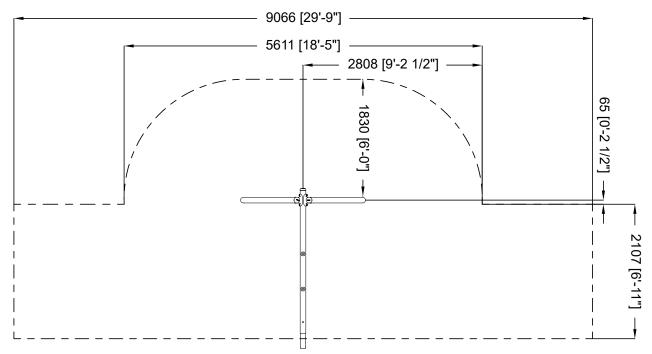
Oo not play on snowy or icy equipme Do not climb on roofs, railings, or

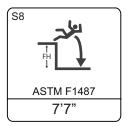
your lap. It can injure your child's leg Before letting go of overhead bars, hang down still, bend your knees a littl and drop straight down with both feet. ✓ Swing sitting down and do not jump out while swinging. Do not twist chair

# SW73180 & SW51391

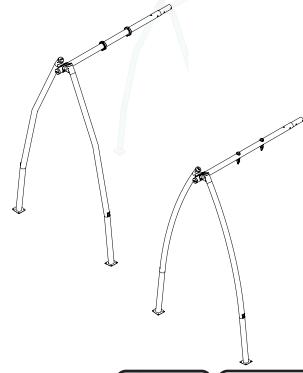












# **WARNING**

Playground equipment installed over hard surfaces such as concrete, asphalt or packe earth may result in serious injury or death fror alls. Make sure that appropriate safety surfaci

### **MARNING**

Children have strangled and died while thei lothes caught on slides and other playgrour equipment. Before allowing children to play remove helmets, scarves, necklaces, hoo cords, neck drawstrings, and mittens nnected through the sleeves. Also, remo any foreign ropes, strings, or shoe laces the may be tied to equipment

## **WARNING**

may become hot enough to cause burns. Check for hot surfaces before allowing child to play. Children should wear appropriate

## **MARNING**

falls, collisions, and head strikes. do not run on or under playground equipment. Pay attention while playing and be careful.

# "play smart" rules

✓ Do not play on broken or damaged equipment. Report it. ✓ Do not play without adequate safet surfacing below and around equipment No helmets, necklaces or drawstri should be worn while on equipment.

Be careful of hot paly surfaces ar

ways wear shoes while playing ✓ Do not play tag or run on playge equipment and do not jump off of

inder bridges, decks, stairs, or other

✓ Be careful when equipment is wet Oo not play on snowy or icy equipme Do not climb on roofs, railings, or

your lap. It can injure your child's leg Before letting go of overhead bars, hang down still, bend your knees a littl and drop straight down with both feet. ✓ Swing sitting down and do not jump out while swinging. Do not twist chair

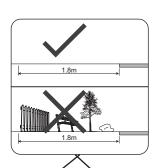


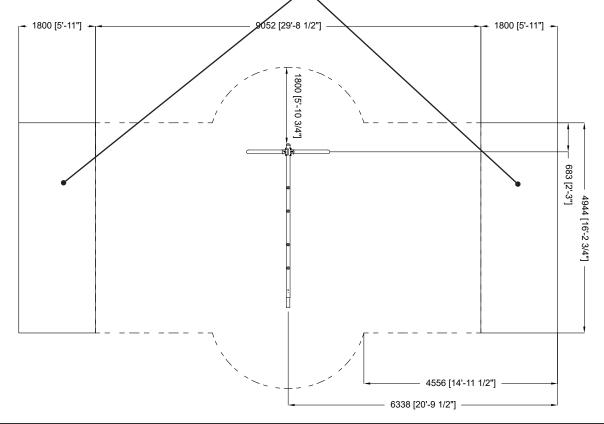
16/09/24

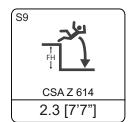
# SW73172 & SW51096



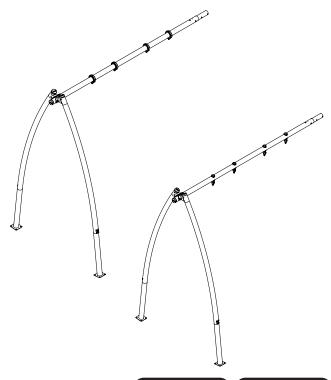














### **WARNING**

Playground equipment installed over hard surfaces such as concrete, asphalt or packe earth may result in serious injury or death fror alls. Make sure that appropriate safety surfaci

#### **⚠** WARNING

Children have strangled and died while thei lothes caught on slides and other playgrour equipment. Before allowing children to play remove helmets, scarves, necklaces, hood cords, neck drawstrings, and mittens connected through the sleeves. Also, remove any foreign ropes, strings, or shoe laces th may be tied to equipment

# **WARNING**

may become hot enough to cause burns. heck for hot surfaces before allowing child to play. Children should wear appropriate

### **MARNING**

falls, collisions, and head strikes. do not run on or under playground equipment. Pay attention while playing and be careful.

# "play smart" rules

✓ Do not play on broken or damaged equipment. Report it. ✓ Do not play without adequate safet surfacing below and around equipment No helmets, necklaces or drawstring

should be worn while on equipment.

Be careful of hot paly surfaces an ways wear shoes while playing ✓ Do not play tag or run on playgequipment and do not jump off of

inder bridges, decks, stairs, or other

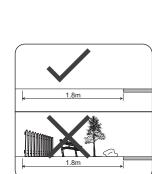
o not play on snowy or icy equipme Do not climb on roofs, railings, or

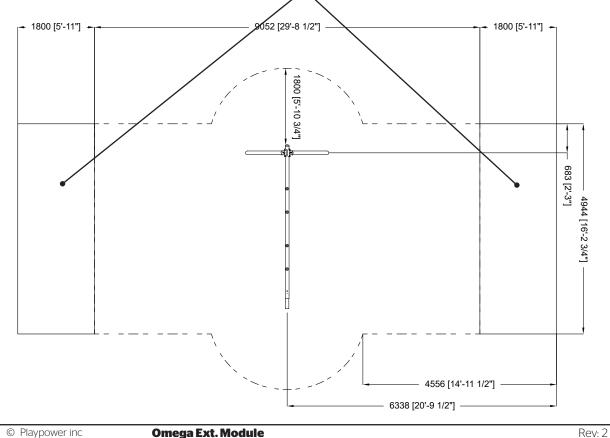
your lap. It can injure your child's leg ✓ Before letting go of overhead bars, hang down still, bend your knees a littl and drop straight down with both feet. ✓ Swing sitting down and do not jump out while swinging. Do not twist chair

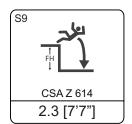
# SW73180 & SW51391















# **WARNING**

Playground equipment installed over hard surfaces such as concrete, asphalt or packe earth may result in serious injury or death fror alls. Make sure that appropriate safety surfaci

#### **⚠** WARNING

Children have strangled and died while thei lothes caught on slides and other playgrour equipment. Before allowing children to play remove helmets, scarves, necklaces, hoo cords, neck drawstrings, and mittens nnected through the sleeves. Also, remo any foreign ropes, strings, or shoe laces th may be tied to equipment

## **WARNING**

may become hot enough to cause burns. Check for hot surfaces before allowing child to play. Children should wear appropriate

## **MARNING**

falls, collisions, and head strikes. do not run on or under playground equipment. Pay attention while playing and be careful.

# "play smart" rules

✓ Do not play on broken or damaged equipment. Report it. ✓ Do not play without adequate safet surfacing below and around equipment No helmets, necklaces or drawstring should be worn while on equipment.

Be careful of hot paly surfaces an

ways wear shoes while playing. ✓ Do not play tag or run on playge equipment and do not jump off of

inder bridges, decks, stairs, or other

Oo not play on snowy or icy equipme Do not climb on roofs, railings, or

✓ Adults – do not slide with a child or your lap. It can injure your child's leg Before letting go of overhead bars, hang down still, bend your knees a littl and drop straight down with both feet. ✓ Swing sitting down and do not jump out while swinging. Do not twist chair



SW73180

16/09/24